May 2022

Dumont Market Insights

Dumont

MAY 2022

UNDER CONTRACT

UNITS SOLD

| 17 | \$522K | \$500K | 16 | \$588K | \$570K |
|---------------|---------------|---------------|---------------|---------------|---------------|
| Total | Average | Median | Total | Average | Median |
| Properties | Price | Price | Properties | Price | Price |
| -23% | 12% | 11% | 14% | 20% | 18% |
| Decrease From | Increase From |
| May 2021 |

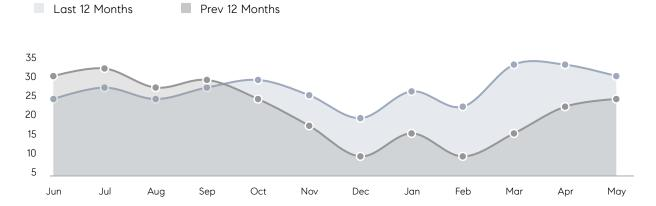
Property Statistics

| | | May 2022 | May 2021 | % Change |
|----------------|--------------------|-----------|-----------|----------|
| Overall | AVERAGE DOM | 25 | 16 | 56% |
| | % OF ASKING PRICE | 107% | 104% | |
| | AVERAGE SOLD PRICE | \$588,363 | \$490,000 | 20.1% |
| | # OF CONTRACTS | 17 | 22 | -22.7% |
| | NEW LISTINGS | 14 | 23 | -39% |
| Houses | AVERAGE DOM | 25 | 16 | 56% |
| | % OF ASKING PRICE | 107% | 104% | |
| | AVERAGE SOLD PRICE | \$588,363 | \$490,000 | 20% |
| | # OF CONTRACTS | 17 | 21 | -19% |
| | NEW LISTINGS | 14 | 22 | -36% |
| Condo/Co-op/TH | AVERAGE DOM | - | - | - |
| | % OF ASKING PRICE | - | - | |
| | AVERAGE SOLD PRICE | - | - | - |
| | # OF CONTRACTS | 0 | 1 | 0% |
| | NEW LISTINGS | 0 | 1 | 0% |

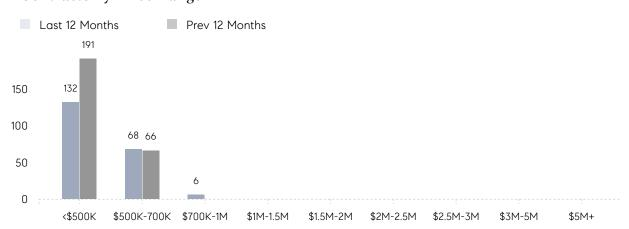
Dumont

MAY 2022

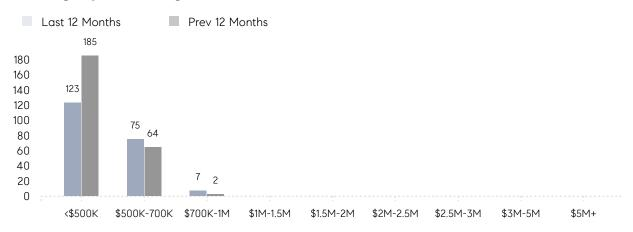
Monthly Inventory



Contracts By Price Range



Listings By Price Range



COMPASS



Compass makes no representations or warranties, express or implied, with respect to future market conditions or prices of residential product at the time the subject property or any competitive property is complete and ready for occupancy or with respect to any report, study, finding, recommendation or other information provided by Compass herein. Moreover, no warranty, express or implied, is made or should be assumed regarding the accuracy, adequacy, completeness, legality, reliability, merchantability or fitness for a particular purpose of any information, in part or whole, contained herein. All material is presented with the understanding that Compass shall not be deemed to provide legal, accounting or other professional services. This is not intended to solicit the purchase or sale of any property. Any and all such warranties are hereby expressly disclaimed. Equal Housing Opportunity.

© Compass. All Rights Reserved. This information may not be copied, used or distributed without Compass' consent.