COMPASS

April 2022

| | | / /

Roseland Market Insights

# Roseland

APRIL 2022

UNDER CONTRACT

UNITS SOLD

7	\$606K	\$599K	<b>4</b>	\$1.0M	\$1.0M
Total	Average	Median	Total	Average	Median
Properties	Price	Price	Properties	Price	Price
-22%	-5%	11%	-56%	76%	102%
Decrease From	Decrease From	Increase From	Decrease From	Increase From	Increase From
Apr 2021					

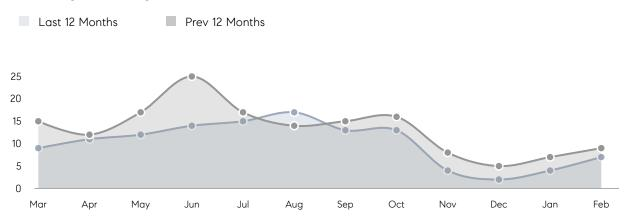
## **Property Statistics**

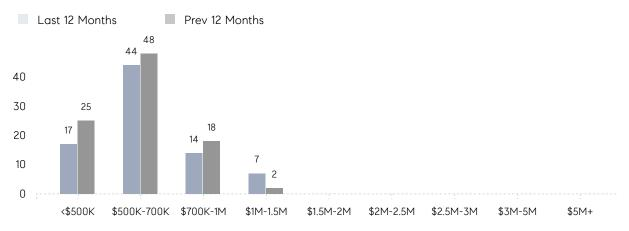
		Apr 2022	Apr 2021	% Change
Overall	AVERAGE DOM	11	43	-74%
	% OF ASKING PRICE	112%	103%	
	AVERAGE SOLD PRICE	\$1,030,125	\$585,222	76.0%
	# OF CONTRACTS	7	9	-22.2%
	NEW LISTINGS	12	11	9%
Houses	AVERAGE DOM	10	47	-79%
	% OF ASKING PRICE	116%	104%	
	AVERAGE SOLD PRICE	\$1,210,833	\$614,833	97%
	# OF CONTRACTS	5	6	-17%
	NEW LISTINGS	10	8	25%
Condo/Co-op/TH	AVERAGE DOM	12	36	-67%
	% OF ASKING PRICE	102%	102%	
	AVERAGE SOLD PRICE	\$488,000	\$526,000	-7%
	# OF CONTRACTS	2	3	-33%
	NEW LISTINGS	2	3	-33%
	# OF CONTRACTS	2	3	-33%

# Roseland

#### APRIL 2022

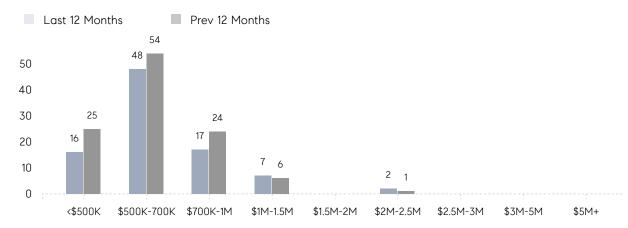
#### Monthly Inventory





### Contracts By Price Range

### Listings By Price Range



COMPASS

 $\sim$   $\sim$   $\sim$   $\sim$   $\sim$ / / / / / / / //// | | | | | / ------

Compass makes no representations or warranties, express or implied, with respect to future market conditions or prices of residential product at the time the subject property or any competitive property is complete and ready for occupancy or with respect to any report, study, finding, recommendation or other information provided by Compass herein. Moreover, no warranty, express or implied, is made or should be assumed regarding the accuracy, adequacy, completeness, legality, reliability, merchantability or fitness for a particular purpose of any information, in part or whole, contained herein. All material is presented with the understanding that Compass shall not be deemed to provide legal, accounting or other professional services. This is not intended to solicit the purchase or sale of any property. Any and all such warranties are hereby expressly disclaimed. Equal Housing Opportunity.

© Compass. All Rights Reserved. This information may not be copied, used or distributed without Compass' consent.