March 2022

Rochelle Park Market Insights

Rochelle Park

MARCH 2022

UNDER CONTRACT

UNITS SOLD

Total **Properties** Price

\$475K Price

Total Average

Price

Median Price

Increase From

Mar 2021

Mar 2021

Decrease From Increase From Mar 2021

0% Change From Mar 2021

Properties

Change From Mar 2021

Change From Mar 2021

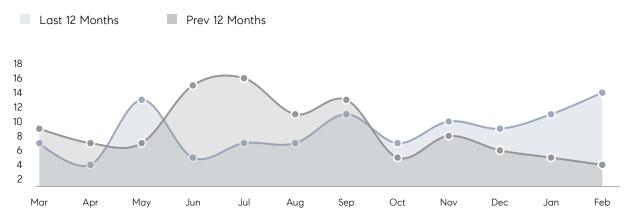
Property Statistics

		Mar 2022	Mar 2021	% Change
Overall	AVERAGE DOM	_	8	-
	% OF ASKING PRICE	-	101%	
	AVERAGE SOLD PRICE	-	\$570,000	-
	# OF CONTRACTS	7	6	16.7%
	NEW LISTINGS	8	9	-11%
Houses	AVERAGE DOM	-	8	-
	% OF ASKING PRICE	-	101%	
	AVERAGE SOLD PRICE	-	\$570,000	-
	# OF CONTRACTS	6	6	0%
	NEW LISTINGS	8	9	-11%
Condo/Co-op/TH	AVERAGE DOM	-	-	-
	% OF ASKING PRICE	-	-	
	AVERAGE SOLD PRICE	-	-	-
	# OF CONTRACTS	1	0	0%
	NEW LISTINGS	0	0	0%

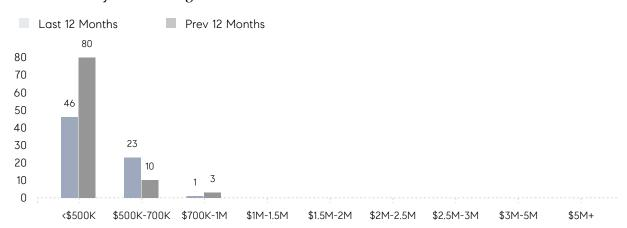
Rochelle Park

MARCH 2022

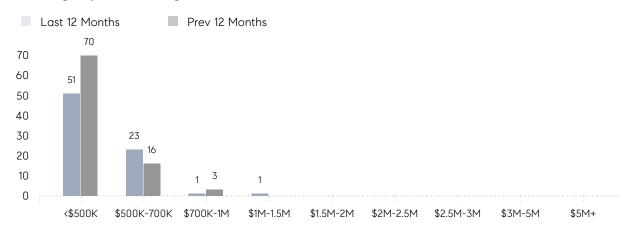
Monthly Inventory



Contracts By Price Range



Listings By Price Range



COMPASS



Compass makes no representations or warranties, express or implied, with respect to future market conditions or prices of residential product at the time the subject property or any competitive property is complete and ready for occupancy or with respect to any report, study, finding, recommendation or other information provided by Compass herein. Moreover, no warranty, express or implied, is made or should be assumed regarding the accuracy, adequacy, completeness, legality, reliability, merchantability or fitness for a particular purpose of any information, in part or whole, contained herein. All material is presented with the understanding that Compass shall not be deemed to provide legal, accounting or other professional services. This is not intended to solicit the purchase or sale of any property. Any and all such warranties are hereby expressly disclaimed. Equal Housing Opportunity.

© Compass. All Rights Reserved. This information may not be copied, used or distributed without Compass' consent.