March 2022

Garfield City Market Insights

Garfield City

MARCH 2022

UNDER CONTRACT

UNITS SOLD

\$464K \$427K \$416K \$431K 10 Median Total Average Total Average Price **Properties** Price Price **Properties** Price -29% -36% Increase From Change From Increase From Decrease From Increase From Decrease From Mar 2021 Mar 2021 Mar 2021 Mar 2021 Mar 2021 Mar 2021

Property Statistics

				o en ange
erall	AVERAGE DOM	33	66	-50%
	% OF ASKING PRICE	102%	103%	
	AVERAGE SOLD PRICE	\$416,389	\$413,214	0.8%
	# OF CONTRACTS	10	14	-28.6%
	NEW LISTINGS	4	16	-75%
Houses	AVERAGE DOM	33	71	-54%
	% OF ASKING PRICE	102%	104%	
	AVERAGE SOLD PRICE	\$413,214	\$396,857	4%
	# OF CONTRACTS	9	6	50%
	NEW LISTINGS	3	11	-73%
Condo/Co-op/TH	AVERAGE DOM	33	60	-45%
	% OF ASKING PRICE	101%	102%	
	AVERAGE SOLD PRICE	\$427,500	\$429,571	0%
	# OF CONTRACTS	1	8	-87%
	NEW LISTINGS	1	5	-80%
uses ndo/Co-op/TH	AVERAGE SOLD PRICE # OF CONTRACTS NEW LISTINGS AVERAGE DOM % OF ASKING PRICE AVERAGE SOLD PRICE # OF CONTRACTS NEW LISTINGS AVERAGE DOM % OF ASKING PRICE AVERAGE SOLD PRICE # OF CONTRACTS	\$416,389 10 4 33 102% \$413,214 9 3 33 101% \$427,500 1	\$413,214 14 16 71 104% \$396,857 6 11 60 102% \$429,571	-28.6% -75% -54% 4% 50% -73% -45%

Mar 2022

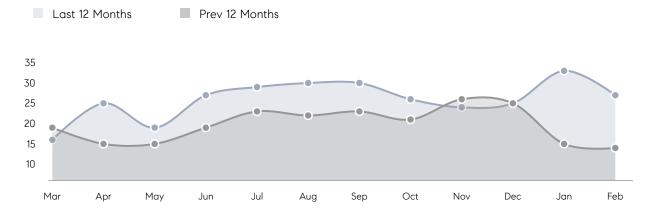
Mar 2021

% Change

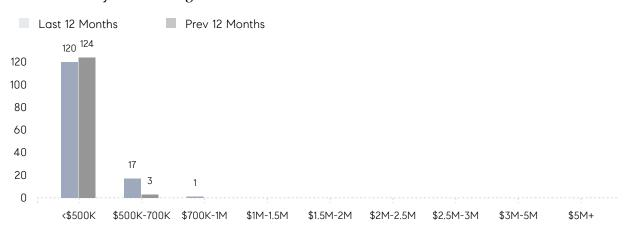
Garfield City

MARCH 2022

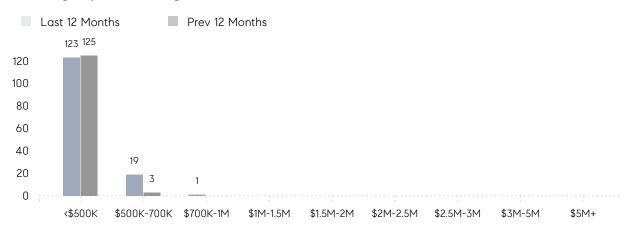
Monthly Inventory



Contracts By Price Range



Listings By Price Range



COMPASS



Compass makes no representations or warranties, express or implied, with respect to future market conditions or prices of residential product at the time the subject property or any competitive property is complete and ready for occupancy or with respect to any report, study, finding, recommendation or other information provided by Compass herein. Moreover, no warranty, express or implied, is made or should be assumed regarding the accuracy, adequacy, completeness, legality, reliability, merchantability or fitness for a particular purpose of any information, in part or whole, contained herein. All material is presented with the understanding that Compass shall not be deemed to provide legal, accounting or other professional services. This is not intended to solicit the purchase or sale of any property. Any and all such warranties are hereby expressly disclaimed. Equal Housing Opportunity.

© Compass. All Rights Reserved. This information may not be copied, used or distributed without Compass' consent.