February 2022

Emerson Market Insights

Emerson

FEBRUARY 2022

UNDER CONTRACT

UNITS SOLD

Total

\$466K \$399K

\$450K \$451K

Properties

Average Price

Median Price

Total **Properties**

Average Price

Price

Decrease From Decrease From Feb 2021

Feb 2021

Feb 2021

Decrease From Feb 2021

Decrease From Feb 2021

Decrease From Feb 2021

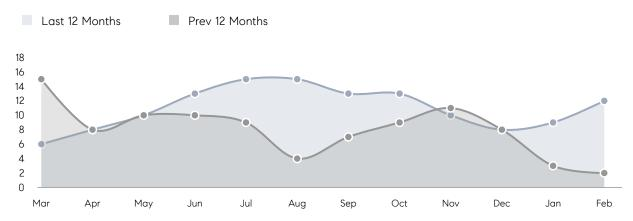
Property Statistics

		Feb 2022	Feb 2021	% Change
Overall	AVERAGE DOM	21	17	24%
	% OF ASKING PRICE	109%	101%	
	AVERAGE SOLD PRICE	\$450,500	\$507,333	-11.2%
	# OF CONTRACTS	3	5	-40.0%
	NEW LISTINGS	5	4	25%
Houses	AVERAGE DOM	23	17	35%
	% OF ASKING PRICE	112%	101%	
	AVERAGE SOLD PRICE	\$489,000	\$507,333	-4%
	# OF CONTRACTS	3	5	-40%
	NEW LISTINGS	5	4	25%
Condo/Co-op/TH	AVERAGE DOM	13	-	-
	% OF ASKING PRICE	100%	-	
	AVERAGE SOLD PRICE	\$335,000	-	-
	# OF CONTRACTS	0	0	0%
	NEW LISTINGS	0	0	0%

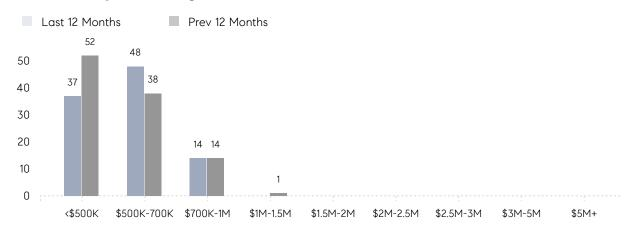
Emerson

FEBRUARY 2022

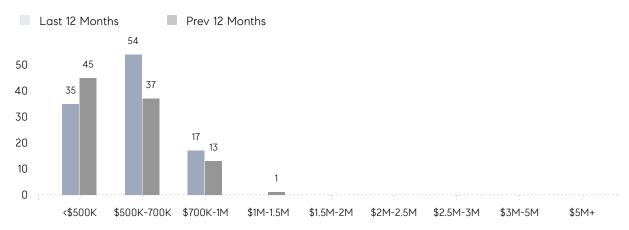
Monthly Inventory



Contracts By Price Range



Listings By Price Range



COMPASS



Compass makes no representations or warranties, express or implied, with respect to future market conditions or prices of residential product at the time the subject property or any competitive property is complete and ready for occupancy or with respect to any report, study, finding, recommendation or other information provided by Compass herein. Moreover, no warranty, express or implied, is made or should be assumed regarding the accuracy, adequacy, completeness, legality, reliability, merchantability or fitness for a particular purpose of any information, in part or whole, contained herein. All material is presented with the understanding that Compass shall not be deemed to provide legal, accounting or other professional services. This is not intended to solicit the purchase or sale of any property. Any and all such warranties are hereby expressly disclaimed. Equal Housing Opportunity.

© Compass. All Rights Reserved. This information may not be copied, used or distributed without Compass' consent.