COMPASS

/ /////////// 1111 / 1111 / 1111 /

October 2021

Wyckoff Market Insights

Wyckoff

OCTOBER 2021

UNDER CONTRACT

23 Total Properties



\$775K Median Price

-42%

-6% Decrease From Decrease From Oct 2020 Oct 2020

-10% Decrease From Oct 2020

-29%

Decrease From Oct 2020

UNITS SOLD

27

Total

Properties

13%

Oct 2020

Average Price

\$927K

17% Increase From Increase From

\$912K

Median

Price

Oct 2020

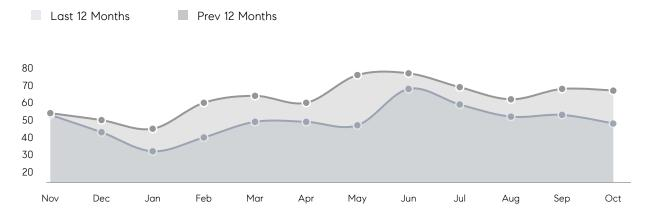
Property Statistics

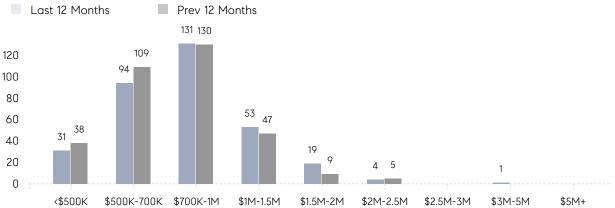
| | | Oct 2021 | Oct 2020 | % Change |
|----------------|--------------------|-----------|-----------|----------|
| Overall | AVERAGE DOM | 34 | 37 | -8% |
| | % OF ASKING PRICE | 101% | 98% | |
| | AVERAGE SOLD PRICE | \$927,130 | \$819,776 | 13.1% |
| | # OF CONTRACTS | 23 | 40 | -42.5% |
| | NEW LISTINGS | 20 | 41 | -51% |
| Houses | AVERAGE DOM | 35 | 31 | 13% |
| | % OF ASKING PRICE | 101% | 98% | |
| | AVERAGE SOLD PRICE | \$933,981 | \$841,985 | 11% |
| | # OF CONTRACTS | 22 | 36 | -39% |
| | NEW LISTINGS | 16 | 36 | -56% |
| Condo/Co-op/TH | AVERAGE DOM | 7 | 94 | -93% |
| | % OF ASKING PRICE | 100% | 95% | |
| | AVERAGE SOLD PRICE | \$749,000 | \$631,000 | 19% |
| | # OF CONTRACTS | 1 | 4 | -75% |
| | NEW LISTINGS | 4 | 5 | -20% |

Wyckoff

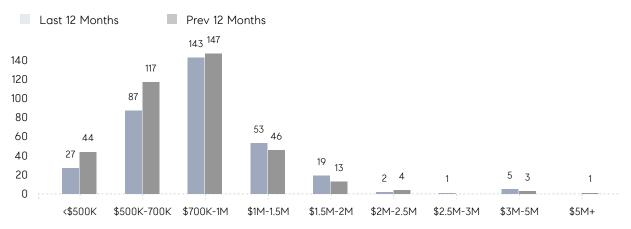
OCTOBER 2021

Monthly Inventory





Contracts By Price Range



Listings By Price Range

COMPASS

 \sim \sim \sim \sim \sim / / / / / / / //// | | | | | / ------

Compass makes no representations or warranties, express or implied, with respect to future market conditions or prices of residential product at the time the subject property or any competitive property is complete and ready for occupancy or with respect to any report, study, finding, recommendation or other information provided by Compass herein. Moreover, no warranty, express or implied, is made or should be assumed regarding the accuracy, adequacy, completeness, legality, reliability, merchantability or fitness for a particular purpose of any information, in part or whole, contained herein. All material is presented with the understanding that Compass shall not be deemed to provide legal, accounting or other professional services. This is not intended to solicit the purchase or sale of any property. Any and all such warranties are hereby expressly disclaimed. Equal Housing Opportunity.

© Compass. All Rights Reserved. This information may not be copied, used or distributed without Compass' consent.