October 2021

Garwood Market Insights

Garwood

OCTOBER 2021

UNDER CONTRACT

UNITS SOLD

\$525K \$508K \$425K \$556K Median Median Total Average Total Average **Properties** Price Price **Properties** Price Price 0% Change From Change From Increase From Increase From Increase From Increase From Oct 2020 Oct 2020 Oct 2020 Oct 2020 Oct 2020 Oct 2020

Property Statistics

| | | OCT LOLI | 000 2020 | 70 Change |
|----------------|--------------------|-----------|-----------|-----------|
| Overall | AVERAGE DOM | 41 | 83 | -51% |
| | % OF ASKING PRICE | 97% | 103% | |
| | AVERAGE SOLD PRICE | \$507,500 | \$440,850 | 15.1% |
| | # OF CONTRACTS | 7 | 5 | 40.0% |
| | NEW LISTINGS | 4 | 7 | -43% |
| Houses | AVERAGE DOM | 41 | 83 | -51% |
| | % OF ASKING PRICE | 97% | 103% | |
| | AVERAGE SOLD PRICE | \$507,500 | \$440,850 | 15% |
| | # OF CONTRACTS | 7 | 5 | 40% |
| | NEW LISTINGS | 4 | 7 | -43% |
| Condo/Co-op/TH | AVERAGE DOM | - | - | - |
| | % OF ASKING PRICE | - | - | |
| | AVERAGE SOLD PRICE | - | - | - |
| | # OF CONTRACTS | 0 | 0 | 0% |
| | NEW LISTINGS | 0 | 0 | 0% |
| | | | | |

Oct 2021

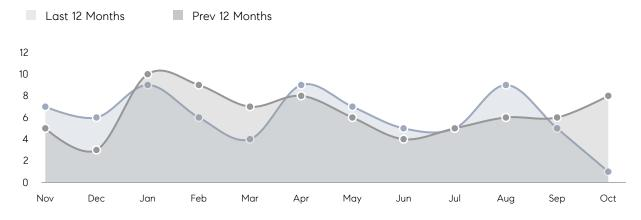
Oct 2020

% Change

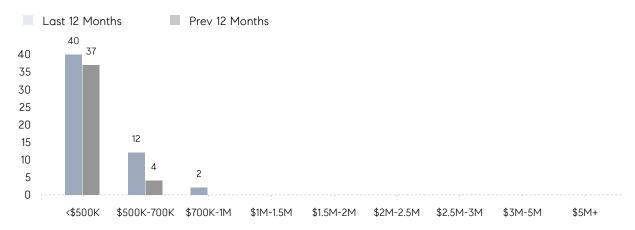
Garwood

OCTOBER 2021

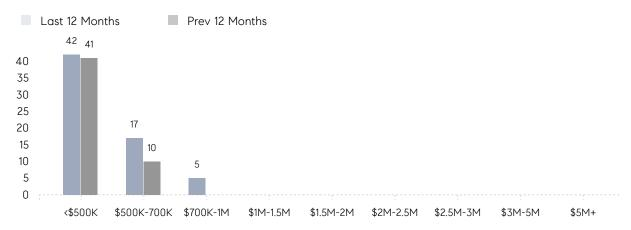
Monthly Inventory



Contracts By Price Range



Listings By Price Range



COMPASS



Compass makes no representations or warranties, express or implied, with respect to future market conditions or prices of residential product at the time the subject property or any competitive property is complete and ready for occupancy or with respect to any report, study, finding, recommendation or other information provided by Compass herein. Moreover, no warranty, express or implied, is made or should be assumed regarding the accuracy, adequacy, completeness, legality, reliability, merchantability or fitness for a particular purpose of any information, in part or whole, contained herein. All material is presented with the understanding that Compass shall not be deemed to provide legal, accounting or other professional services. This is not intended to solicit the purchase or sale of any property. Any and all such warranties are hereby expressly disclaimed. Equal Housing Opportunity.

© Compass. All Rights Reserved. This information may not be copied, used or distributed without Compass' consent.