September 2021

Fair Lawn Market Insights

Fair Lawn

SEPTEMBER 2021

UNDER CONTRACT

UNITS SOLD

41

\$480K

26

\$519K

\$500K

Total **Properties** Average Price

Median Price

Total **Properties**

Average Price

Median Price

-20%

Sep 2020

Increase From Decrease From

Decrease From Sep 2020

Increase From Sep 2020

Sep 2020

Increase From Sep 2020

Increase From Sep 2020

Property Statistics

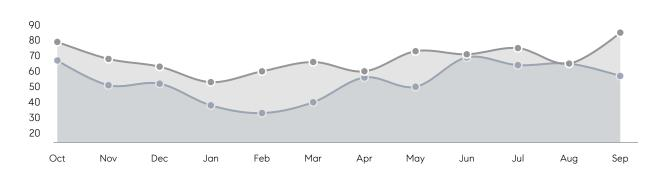
	Sep 2021	Sep 2020	% Change
AVERAGE DOM	26	31	-16%
% OF ASKING PRICE	103%	100%	
AVERAGE SOLD PRICE	\$519,250	\$463,439	12.0%
# OF CONTRACTS	41	51	-19.6%
NEW LISTINGS	33	71	-54%
AVERAGE DOM	25	27	-7%
% OF ASKING PRICE	104%	100%	
AVERAGE SOLD PRICE	\$533,304	\$493,573	8%
# OF CONTRACTS	35	46	-24%
NEW LISTINGS	33	68	-51%
AVERAGE DOM	34	53	-36%
% OF ASKING PRICE	96%	99%	
AVERAGE SOLD PRICE	\$411,500	\$289,333	42%
# OF CONTRACTS	6	5	20%
NEW LISTINGS	0	3	0%
	% OF ASKING PRICE AVERAGE SOLD PRICE # OF CONTRACTS NEW LISTINGS AVERAGE DOM % OF ASKING PRICE AVERAGE SOLD PRICE # OF CONTRACTS NEW LISTINGS AVERAGE DOM % OF ASKING PRICE AVERAGE DOM % OF ASKING PRICE AVERAGE SOLD PRICE # OF CONTRACTS	AVERAGE DOM 26 % OF ASKING PRICE 103% AVERAGE SOLD PRICE \$519,250 # OF CONTRACTS 41 NEW LISTINGS 33 AVERAGE DOM 25 % OF ASKING PRICE 104% AVERAGE SOLD PRICE \$533,304 # OF CONTRACTS 35 NEW LISTINGS 33 AVERAGE DOM 34 % OF ASKING PRICE 96% AVERAGE SOLD PRICE \$411,500 # OF CONTRACTS 6	AVERAGE DOM 26 31 % OF ASKING PRICE 103% 100% AVERAGE SOLD PRICE \$519,250 \$463,439 # OF CONTRACTS 41 51 NEW LISTINGS 33 71 AVERAGE DOM 25 27 % OF ASKING PRICE 104% 100% AVERAGE SOLD PRICE \$533,304 \$493,573 # OF CONTRACTS 35 46 NEW LISTINGS 33 68 AVERAGE DOM 34 53 % OF ASKING PRICE 96% 99% AVERAGE SOLD PRICE \$411,500 \$289,333 # OF CONTRACTS 6 5

Fair Lawn

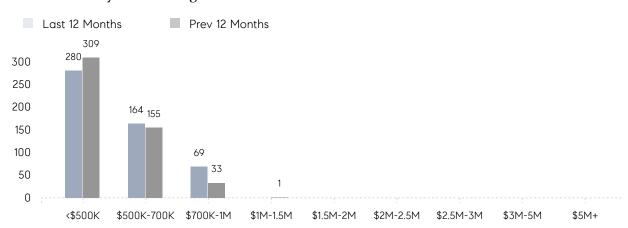
SEPTEMBER 2021

Monthly Inventory

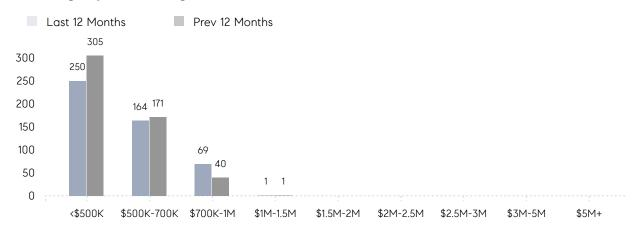




Contracts By Price Range



Listings By Price Range



COMPASS



Compass makes no representations or warranties, express or implied, with respect to future market conditions or prices of residential product at the time the subject property or any competitive property is complete and ready for occupancy or with respect to any report, study, finding, recommendation or other information provided by Compass herein. Moreover, no warranty, express or implied, is made or should be assumed regarding the accuracy, adequacy, completeness, legality, reliability, merchantability or fitness for a particular purpose of any information, in part or whole, contained herein. All material is presented with the understanding that Compass shall not be deemed to provide legal, accounting or other professional services. This is not intended to solicit the purchase or sale of any property. Any and all such warranties are hereby expressly disclaimed. Equal Housing Opportunity.

© Compass. All Rights Reserved. This information may not be copied, used or distributed without Compass' consent.