June 2023

# Ocean Market Insights

# Compass New Jersey Market Report

# Table of Contents

JUNE 2023

SUBMARKET NAME	PAGE
В	3
М	5

# Compass New Jersey Monthly Market Insights

## Bay Head

JUNE 2023

UNDER CONTRACT

UNITS SOLD

\$2.1M \$2.5M \$2.5M \$2.1M Total Median Total Median Average Average **Properties** Price Price **Properties** Price Price 0% 0% Change From Change From Change From Change From Change From Change From Jun 2022 Jun 2022 Jun 2022 Jun 2022 Jun 2022 Jun 2022

## **Property Statistics**

		Jun 2023	Jun 2022	% Change
Overall	AVERAGE DOM	0	-	-
	% OF ASKING PRICE	94%	-	
	AVERAGE SOLD PRICE	\$2,165,000	-	-
	# OF CONTRACTS	1	1	0.0%
	NEW LISTINGS	3	6	-50%
Houses	AVERAGE DOM	0	-	-
	% OF ASKING PRICE	94%	-	
	AVERAGE SOLD PRICE	\$2,165,000	-	-
	# OF CONTRACTS	1	1	0%
	NEW LISTINGS	3	6	-50%
Condo/Co-op/TH	AVERAGE DOM	-	-	-
	% OF ASKING PRICE	-	-	
	AVERAGE SOLD PRICE	-	-	-
	# OF CONTRACTS	0	0	0%
	NEW LISTINGS	0	0	0%

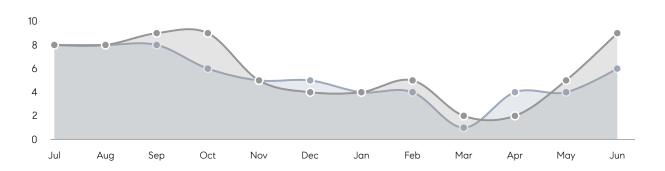
# Compass New Jersey Market Report

# Bay Head

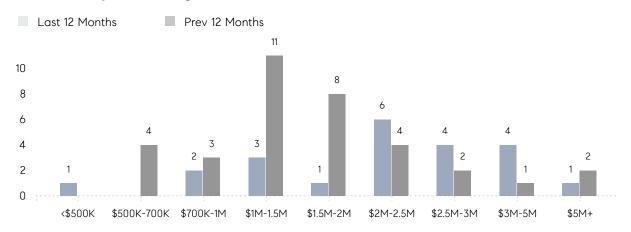
JUNE 2023

## Monthly Inventory





## Contracts By Price Range



## Listings By Price Range



# Compass New Jersey Monthly Market Insights

# Mantoloking

JUNE 2023

UNDER CONTRACT

UNITS SOLD

Jun 2022

O - - Median Properties Price Price

O% - - - - Change From Change From Change From Change From

Jun 2022

Jun 2022

**Property Statistics** 

		Jun 2023	Jun 2022	% Change
Overall	AVERAGE DOM	-	0	-
	% OF ASKING PRICE	-	101%	
	AVERAGE SOLD PRICE	-	\$7,466,667	-
	# OF CONTRACTS	0	1	0.0%
	NEW LISTINGS	2	3	-33%
Houses	AVERAGE DOM	-	0	-
	% OF ASKING PRICE	-	101%	
	AVERAGE SOLD PRICE	-	\$7,466,667	-
	# OF CONTRACTS	0	1	0%
	NEW LISTINGS	2	3	-33%
Condo/Co-op/TH	AVERAGE DOM	-	-	-
	% OF ASKING PRICE	-	-	
	AVERAGE SOLD PRICE	-	-	-
	# OF CONTRACTS	0	0	0%
	NEW LISTINGS	0	0	0%

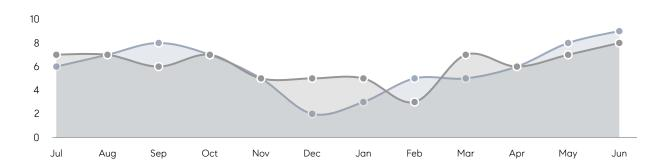
# Compass New Jersey Market Report

# Mantoloking

JUNE 2023

## Monthly Inventory

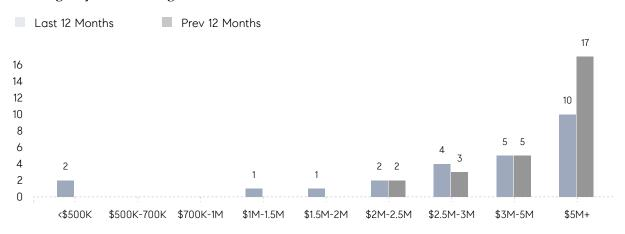




## Contracts By Price Range



## Listings By Price Range



# COMPASS



Compass makes no representations or warranties, express or implied, with respect to future market conditions or prices of residential product at the time the subject property or any competitive property is complete and ready for occupancy or with respect to any report, study, finding, recommendation or other information provided by Compass herein. Moreover, no warranty, express or implied, is made or should be assumed regarding the accuracy, adequacy, completeness, legality, reliability, merchantability or fitness for a particular purpose of any information, in part or whole, contained herein. All material is presented with the understanding that Compass shall not be deemed to provide legal, accounting or other professional services. This is not intended to solicit the purchase or sale of any property. Any and all such warranties are hereby expressly disclaimed. Equal Housing Opportunity.

© Compass. All Rights Reserved. This information may not be copied, used or distributed without Compass' consent.

## Bay Head

JUNE 2023

. . . .

\$2.1M

Average Sales Price 0%

Change In Sales From Jun 2022

\$2.1M

Median Sales Price 0%

Change In Contracts From Jun 2022

94%

Average %
Of Asking Price

\_

Change In Days On Market From Jun 2022 COMPASS

Sources: Garden State MLS, Hudson MLS, NJ MLS

## Mantoloking

JUNE 2023

Average

Sales Price

0%

Change In Sales From Jun 2022

\_

Median Sales Price 0%

Change In Contracts From Jun 2022

\_

Average %
Of Asking Price

\_\_\_

Change In Days On Market From Jun 2022 COMPASS

Sources: Garden State MLS, Hudson MLS, NJ MLS